

News

Turkish to increase tariffs on rice import, additional tariffs imposed on U.S rice (Source: https://livericeindex.com)

The Turkish government increases its import tariffs on milled rice, brown rice and paddy from 1 July. The government lowered the tariffs on 1 January 2018 to 15% for milled rice, 10% for brown rice and 5% for paddy. These tariffs will now revert to their previous levels of 45% for milled rice, 36% for brown rice and 34% for paddy.

On 25 June, the Turkish government imposed additional 25% import tariffs on U.S. milled rice and paddy in retaliation to the U.S. government's implementation of a 25% import tariff on aluminium and a 10% import tariff on steel from 1 June. As a result, the tariff on U.S. milled rice is currently 40% and will increase to 70% on 1 July, the tariff on U.S. brown rice is currently 35% and will increase to 61% and the tariff on U.S. paddy is currently 30% and will increase to 59%.

Cambodian rice exports (Source: <u>https://livericeindex.com</u>)

According to Mekong Oryza, France imported the largest volume of Cambodian rice in 2015 (116,639 MTS), followed by Poland (75,257 MTS) and China (58,410 MTS). However, French imports fell to 78,329 MTS (-32.8% year-on-year) in 2016 and to 77,363 MTS (-1.23%) in 2017. Similarly, Polish imports fell to 64,035 MTS (-14.9%) in 2016 and to 44,023 MTS (-31.3%) in 2017. In contrast, Cambodian rice exports to China have increased significantly over the past few years, rising to 127,460 MTS (+118.2%) in 2016 and to 199,857 MTS (+56.8%) in 2017. China continues to hold the largest Cambodian export market share so far in 2018, importing a total of 61,578 MTS between January - May.

Rice culture in Spain (Source: <u>https://livericeindex.com</u>)

Spain's Ministry of Agriculture, Fisheries and Food estimated 2018 paddy planted area at 105,137 hectares in April, down by 2.59% year-on-year. While it has yet to release a forecast for 2018 production, 2017 paddy production is estimated at 805,359 MTS (-3.6%). Andalucia, Extremadura and Catalonia account for about 90% of the total rice planted area.

International Markets

Milled rice in	ternational FOB q	uotes	Weekly prices (\$/t)					
Exchange	e rate 1 € = 1.16 ⁻	16	500 -					
Asian Markets	\$/t	€/t						
Thai 100%B	400	344	450					
Vietnam 5%	445	383						
India 5%	410	353						
Pakistan 5%	440	379	400					
Pakistan 25%	400	344						
Cambodia 5%	480	413						
Myanmar 5%	435	374	350					
India Basmati trad.	1,350	1,162						
Other Markets	\$/t	€/t	300 - Thai 100%B					
Uruguay 5%	522	449	• Viet 5%					
Argentina 5%	520	448	•••••• Pak 25%					
Paraguy 5%	465	400						
USA LG 2/5% sacked	620	534	227117 225117 225117 225117 225117 111177 1111717 11111717 111171717 11111717 1111717 1111717 111171717 11111717 11111717 1111					
California MG 1/4% Med	970	835	007 107 107 107 107 107 107 107					

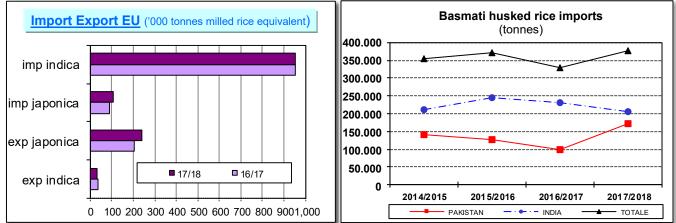
Food Safety

Rapid Alert System (Source: EFSA)

A border rejection notification was sent by the Netherlands concerning unauthorised genetically modified (tNOS) rice from China.

Ente Nazionale Risi - Milan c.f. 03036460156 www.enterisi.it e-mail: info@enterisi.it tel. +39 02.88.55.111 fax +39 02.30.13.10.84

European Market

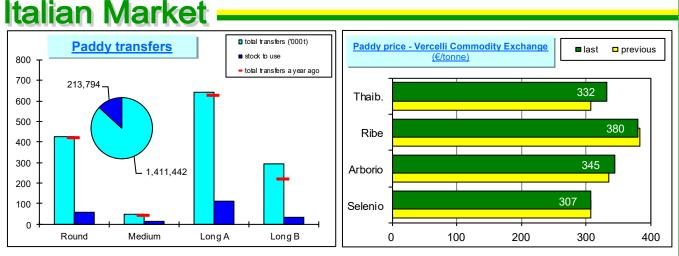


In focus

EU imports amount to 1,062,164 tonnes, in milled equivalent, 2% more than last year.

In the last couple of months, paddy rice imports have been around 9,700 tonnes, in milled equivalent, 73% less than last year. Brown rice imports amount to 452,194 tonnes, in milled equivalent, and are at the same level as the previous campaign. Basmati imports amount to 376.832 tonnes, with an increase of 14%.

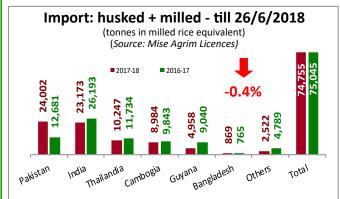
EU exports, amounting to 269,700 tonnes, increased by 31,327 tonnes (+13%). Italian exports account for 44% of the total volume exported by the EU.

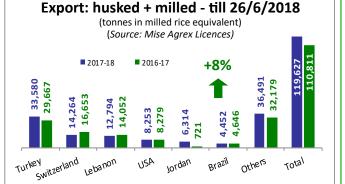


In focus

In the last week paddy transfers by farmers reached 21,351 tonnes: 10,883 tonnes of long A grain, 5,690 tonnes of round grain, 3,831 tonnes of long B grain and 947 tonnes of medium grain. The total transfers increased by 97,306 tonnes (+7%) compared to last campaign, reaching 87% of the total supply.

At Commodity Exchange in Vercelli, the paddy prices increased for Thaibonnet ($+ \in 25$) and Arborio ($+ \in 10$), but decreased for Ribe ($- \in 4$). According to import licences, imports are stable, but, according to customs declarations, they decreased by 21,553 tonnes (-22%). Italian exports amount to 119,627 tonnes, in milled equivalent, 8,816 tonnes, (+8%) more than last year. The greatest increase is recorded for exports to Turkey (+3,913 tonnes, +13%).





	lta	Italian imports till 26/6/2018 - Customs declarations - Source: DG Agri (tonnes in milled rice equivalent)											
	Compains	Paddy		Brown rice			Semi-milled / Milled rice			TOTAL			
	Campaing	Indica	Japonica	Total	Indica	Japonica	Total	Indica	Japonica	Total	Indica	Japonica	TOTAL
	2017/2018	4,837	-	4,837	35,698	290	35,988	32,724	1,771	34,495	73,259	2,061	75,320
	2016/2017	24,406	-	24,406	35,223	1,325	36,548	33,971	1,948	35,919	93,600	3,273	96,873

Ente Nazionale Risi - Milan c.f. 03036460156 www.enterisi.it e-mail: info@enterisi.it tel. +39 02.88.55.111 fax +39 02.30.13.10.84